

Health Care, Social Care and

Well-being services during the Covid-19 Pandemic

Appendix C - Demographic Information

Survey responses: 9th April - 31st May 2020 Final Publication date: 9 July 2020

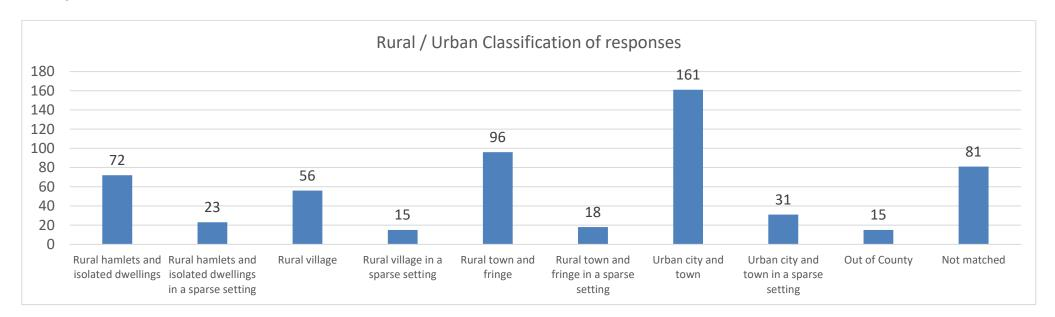




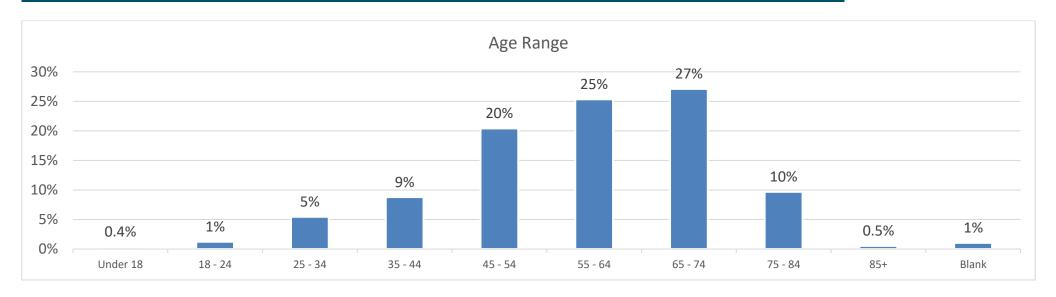
Demographic Information

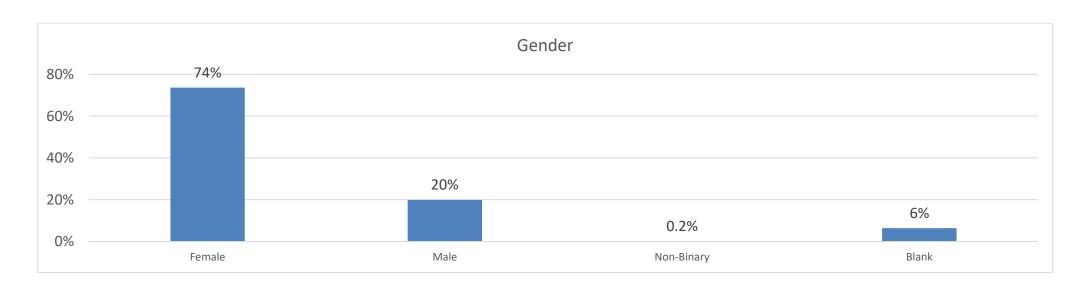
Geographical Analysis

We are very grateful for the help we were given by the Shropshire Council Information, Intelligence and Insight Unit to categorise responses in relation to the rural / urban location of the respondents (based on the postcodes given by respondents). For the purposes of response analysis those designated as being in a 'sparse setting' have been included with the settlement type, e.g. 'Rural village' and 'Rural village in a sparse setting' have been combined.

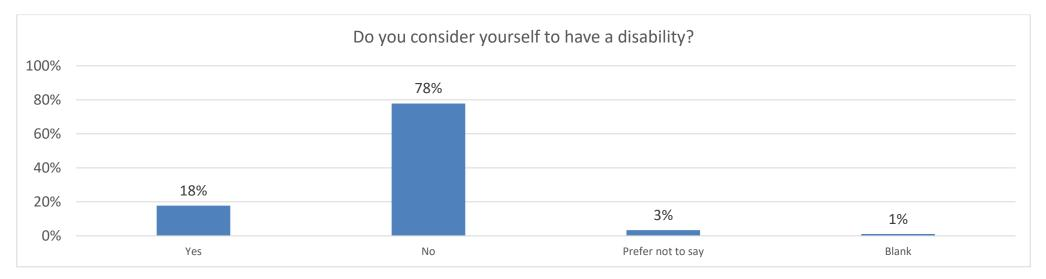


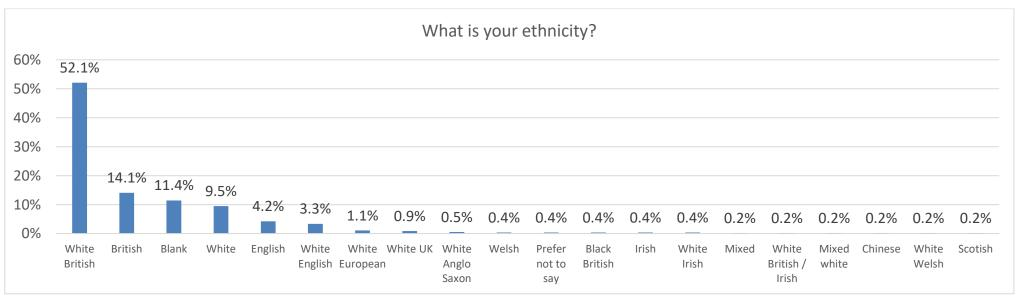




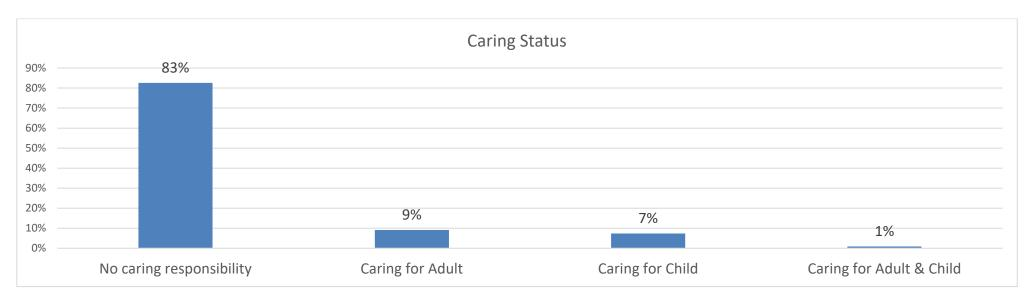


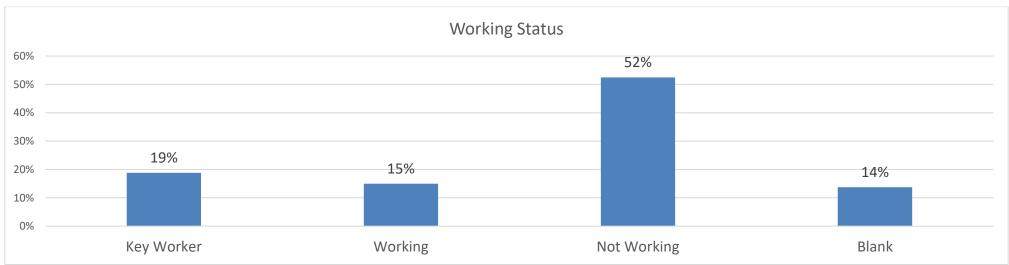












Working and caring responsibilities



9 - 14 April 2020	C	Caring Responsibilities				
Working status	Adult	Child	Both	None	Total	
Key Worker	1	2	1	24	28	
Key Worker (not working)	0	0	0	2	2	
Working	0	3	0	14	17	
Not Working	3	0	0	39	42	
Blank	7	2	1	8	18	
15 - 20 April 2020	C	Caring Responsibilities				
Working status	Adult	Child	Both	None	Total	
Key Worker	0	1	1	21	23	
Key Worker (not working)	0	0	0	0	0	
Working	3	0	0	3	6	
Not Working	0	0	0	20	20	
Blank	0	0	0	0	0	
21 - 26 April 2020	C	Caring Responsibilities				
Working status	Adult	Child	Both	None	Total	
Key Worker	1	3	1	23	28	
Key Worker (not working)	1	0	0	0	1	
Working	3	3	0	25	31	
Not Working	0	4	0	117	121	
Blank	16	7	1	13	37	
27 April - 3 May 2020	C	Caring Responsibilities				
Working status	Adult	Child	Both	None	Total	
Key Worker	0	1	0	6	7	
Key Worker (not working)	0	0	0	1	1	



Working	3	2	0	8	13	
Not Working	1	2	0	36	39	
Blank	1	1	0	5	7	
4 - 31 May 2020	C	Caring Responsibilities				
Working status	Adult	Child	Both	None	Total	
Key Worker	4	2	1	14	21	
Key Worker (not working)	0	0	0	3	3	
Working	2	1	0	16	19	
Not Working	3	5	0	61	69	
Blank	3	2	0	11	16	